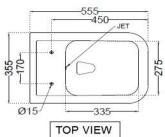
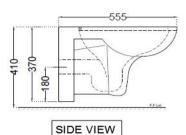
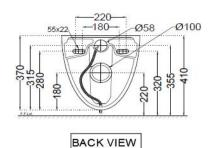
jaquar.com Document No. SNW/FLS/24/953JPPSM











		DAOIT VIL

General Information					
Product Code	FLS-WHT-5953JPPSM				
Brand	Jaquar				
Colour	White				
Туре	Wall Hung WC				
Material	Ceramic-Vitreous China (VC)				
Product Specification					
Product Dimension	355x555x370 mm				
Bowl Opening (Inner Dimension)	275x335 mm				
Product Net Weight	19. kg				
Product Gross Weight	24. kg				
Packaging Dimension	435x385x570 mm				
Outlet	Horizontal				
Inlet Hole And Outlet Hole	Internal diameter of inlet hole Ø 58 +2 /-1 mm				
Dimension	External diameter of outlet hole dia. Ø 100 ± 5 mm				
Product Features	Rimless bowl design ,Regular, Dual & I Flush advantages Complete Trap Glaze,Packed with Accessories PP Soft Close Slim Seat Cover Dual Flushing-3/6 LPF,Anti germ glaze				
ACCESSORIES INCLUDED					
Seat cover	FLS-WHT-5103SM				
Inlet Outlet Gaskit	ZPS-WHT-GK01				
Jet Pipe	ZPS-WHT-5601				
ACCESSORIES RECOMMENDATION					
Rag bolt	ZPS-MST-RB07				
Concealed cistern	stern JCS-WHT-2400S,2400FS,2400WS				

## CARE AND CLEANING GUIDELINES

- Vitreous china sanitary ware products are fragile in nature and need to be handled with care (to avoid personal injury) at all times during its storage, handling, installation and use thereafter.
- $\neg$  The product is heavy and it is recommended that two persons hold it while it is being fixed.
- ¬ Carefully inspect the new product for damage before installation.
- Risk of product damage. Over tightening may cause breakage or chipping of vitreous china.
- ¬ Risk of external leakage. Do not lift or rock the bowl after placement.
- ¬ Always test your cleaning solution on an inconspicuous area on the product before applying it to the entire surface.
- $\neg$  Do not allow cleaners to sit or soak on the product.
- ¬ Use a soft, dampened sponge or cloth to clean. Never use abrasive material like a bristle brush or scouring pad.
- $\neg$  Wipe surfaces clean and rinse completely with water immediately after applying cleaners.
- n Clean Chrome, stainless steel surfaces once a week. Do not use cleaners containing chloride on chrome, stainless steel. If used, rinse the surface immediately to prevent corrosion.
- ¬ Wherever chrome plating is used on the products, use only warm water to clean and then dry with a soft cloth.

## QUALITY MANAGEMENT SYSTEM - ISO 9001



DISCLAIMER: Our every effort has been made to ensure factual accuracy, the information presented subject to changes due to requirements in different sites, markets and/ or countries. All dimensions are in mm (Tolerance ± 5 MM). Jaquar reserves the right to make the necessary amendments at any time without prior notice.
# For Installation Refer Actual Product