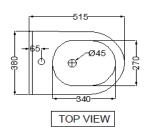
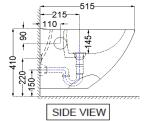
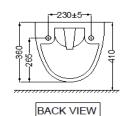
jaquar.com Document No. SNW/CNS/24/153

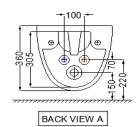












General Information	
Product Code	CNS-WHT-153
Brand	Jaquar
Colour	White
Туре	Wall Mount Bidet
Material	Ceramic - Vitreous China
Product Specification	
Product Dimension	380x515x360 mm
Inner Dimension	270X340X145 mm
Product Net Weight	16.3 kg.
Product Gross Weight	18.5 kg.
Packaging Dimension	400x450x520 mm
Outlet	Vertical
	Tap hole dia. Ø 35 ± 2 mm
Tap Hole And Outlet Hole Dimension	Internal diameter of outlet hole dia. Ø45 +2/-1 mm
	Horizontal distance between the centre line of the tap hole and the centre line of the waste outlet hole ≤ 150 mm
Product Features	Elegant design Over flow hole,Tap hole Material: Vitreous China (VC)
ACCESSORIES INCLUDED	
Overflow hole Cap	ZPS-WHT-9012B
Side cap	ZPS-WHT-SC03
ACCESSORIES RECOMMENDATION	

Rack bolt ZPS-SNS-RB01,ZPS-MST-RB02,ZPS-MST-RB07

## CARE AND CLEANING GUIDELINES

- ¬ Vitreous china sanitary ware products are fragile in nature and need to be handled with care (to avoid personal injury) at all times during its storage, handling, installation and use thereafter.
- The product is heavy and it is recommended that two persons hold it while it is being fixed.
- ¬ Carefully inspect the new product for damage before installation.
- $\neg$  Risk of product damage. Over tightening may cause breakage or chipping of vitreous china.
- $_{\mbox{\tiny $\eta$}}$  Risk of external leakage. Do not lift or rock the bowl after placement.
- $\neg$  Always test your cleaning solution on an inconspicuous area on the product before applying it to the entire surface.
- Do not allow cleaners to sit or soak on the product.
- ¬ Use a soft, dampened sponge or cloth to clean. Never use abrasive material like a bristle brush or scouring pad.
- $\ensuremath{\neg}$  Wipe surfaces clean and rinse completely with water immediately after applying cleaners.
- ¬ Clean Chrome, stainless steel surfaces once a week. Do not use cleaners containing chloride on chrome, stainless steel. If used, rinse the surface immediately to prevent corrosion.
- $_{\lnot}$  Wherever chrome plating is used on the products, use only warm water to clean and then dry with a soft cloth.

## QUALITY MANAGEMENT SYSTEM - ISO 9001



DISCLAIMER: Our every effort has been made to ensure factual accuracy, the information presented subject to changes due to requirements in different sites, markets and/ or countries. All dimensions are in mm (Tolerance ± 5 MM). Jaquar reserves the right to make the necessary amendments at any time without prior notice.